Inclusive Education



Provide options for executive functions

A suggestion for implementing the strategy 'Provide multiple means of Action and Expression' from the Guide: Universal Design for Learning

Includes:

Overview

Guide goal setting

Support self management

Support progress monitoring

Reflection questions

Useful resources

Inclusive Education From Guide: Universal Design for Learning Strategy: Provide multiple means of Action and Expression Suggestion: Provide options for executive functions Date

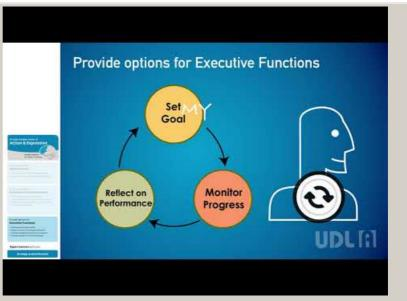
16 May 2024 Link inclusive.tki.org.nz/guides/universal-design-for-learning/provide-options-for-executive-functions

Overview

Explore the 'options for executive functions' guideline.

Recognise which approaches and strategies are already part of your practice.

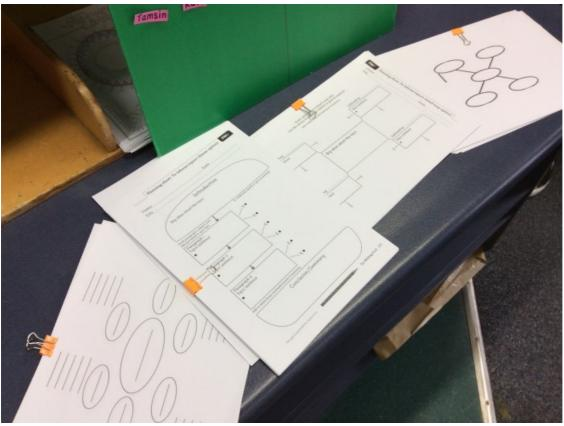
Take note of anything you hadn't considered before.



Video hosted on Youtube http://youtu.be/9Nui__r-vzQ Closed Captions

Source: UDLA LACOE https://www.youtube.com/channel/UCZMomkDLIkL-sWPoKTtotQ/featured

Guide goal setting



Source: Cherie Le Quesne, Karori Normal School

View full image (1.1 MB)

Support self management

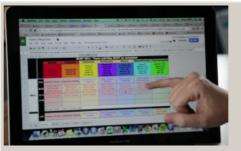
Over time, introduce students to a range of tools and approaches to help them organise themselves.

Consistently build them into your learning environment.

- ✓ Use charts, visual calendars, colour coded schedules, visible timers, and cues to increase the predictability of regular activities and transitions.
- ✓ Encourage students to use their mobile devices to schedule alerts and reminders for regular and novel events and task deadlines.
- ✔ Offer stickies to remind students of tasks or what to do next.
- Teach mnemonics to prompt memory and the retrieval of important concepts or approaches they can use.
- ✓ Model and make available graphic organisers and flow charts to support planning and thinking in all curriculum areas.
- ✓ Break tasks and lengthy assignments into small manageable parts. Schedule workflow using tools such as Trello to organise what needs to be done and when.
- ✓ Provide options so that students can submit work online.

Support progress monitoring

Consider these questions in your own context.



Video hosted on Vimeo http://vimeo.com/105622367

Closed Captions

Source: Enabling e-Learning (NZ) http://elearning.tki.org.nz/Teaching/Inclusiveclassrooms/Universal-Design-for-Learning/Planning-fordifferentiated-learning

Reflection questions

How will I support students to set reasonable learning goals to extend themselves (for example, prompts, scaffold efforts, model examples of process and product, checklists)?

What tools do the students need to reach their goals (for example, embed prompts to stop and think, show and explain work, portfolio review, checklists, templates)?

How will I support students to organise information (for example, graphic organisers and templates, prompts for categorizing, checklists)?

What tools will I provide to support student thinking (for example, concept maps, apps, graphic organisers)?

How will I provide explicit, informative, and timely feedback that supports learners in monitoring their progress and guiding their efforts (for example, questions, progress reporting/documenting, rubrics)?

Useful resources

www

Seven ideas for student reflection

Seven simple ideas to get your students reflecting on their own thinking and learning.

Publisher: 4 O'Clock Faculty

Visit website



Three brain-based teaching strategies to build executive function in students

Read time: 10 min

This is a blog post that provides some teaching strategies to help build executive function in your students.

Publisher: Edutopia

Visit website

This information was downloaded/printed from the Ministry of Education's website "Inclusive Education". Except where otherwise noted it is Crown Copyright 2018.

Information on the Inclusive Education website is regularly updated so we recommend you check the website version of this information to ensure it remains current.